Malaware: the beginning of a behavioral malware detection

Estelle Hotellier¹. Elise Klein² Dylan Marinho², Camille Moriot³ and Guillaume Roumage⁴

1 Naval Group, Naval Cyber Laboratory (NCL), Inria, LIG, Grenoble INP, UGA, 38000 Grenoble, France ² Université de Lorraine. CNRS, Inria, LORIA, 54000 Nancy, France

³ Univ Lyon, INSA Lyon, Inria, CITI, EA3720, 69621 Villeurbanne, France ⁴ Université Paris-Saclay CEA List 91120 Palaiseau France

> Research topic proposed and supervised by Ludovic Robin, CyberDetect



June 28, 2023 Campus Cyber, Puteaux, France





























What is a ransomware?

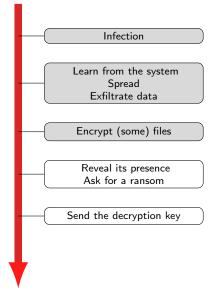




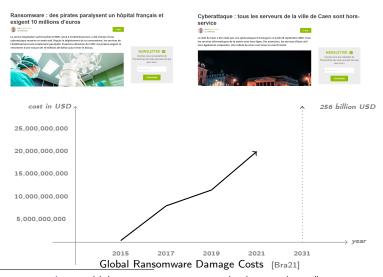
What is a ransomware?



How does a ransomware work?



A story of money



[Bra21] David Braue. Global Ransomware Damage Costs Predicted To Exceed 265 Billion USD By 2031.

Simple malware

No defense
√

[[]Bio+18] Fabrizio Biondi et al. "Tutorial: an Overview of Malware Detection and Evasion Techniques". In: ISOLA 2018 - 8th International Symposium On Leveraging Applications of Formal Methods, Verification and Validation.

— Introduction

A cat and mouse game

	Simple malware
No defense	\checkmark
Signature analysis	×

[[]Bio+18] Fabrizio Biondi et al. "Tutorial: an Overview of Malware Detection and Evasion Techniques". In: ISOLA 2018 - 8th International Symposium On Leveraging Applications of Formal Methods, Verification and Validation.

A duck and dodge game

	Simple malware	Small variations
No defense	\checkmark	\checkmark
Signature analysis	×	\checkmark

[[]Bio+18] Fabrizio Biondi et al. "Tutorial: an Overview of Malware Detection and Evasion Techniques". In: ISOLA 2018 - 8th International Symposium On Leveraging Applications of Formal Methods, Verification and Validation.

Oct. 2018, pp. 1-23

A duck and dodge game

	Simple malware	Small variations
No defense	\checkmark	\checkmark
Signature analysis	×	\checkmark
Dynamic analysis	×	×

[[]Bio+18] Fabrizio Biondi et al. "Tutorial: an Overview of Malware Detection and Evasion Techniques". In: ISOLA 2018 - 8th International Symposium On Leveraging Applications of Formal Methods, Verification and Validation.

Oct. 2018, pp. 1-23

introduction

A duck and duck game

	Simple malware	Small variations	Anti-sandboxing
No defense	\checkmark	\checkmark	\checkmark
Signature analysis	×	\checkmark	\checkmark
Dynamic analysis	×	×	√

[[]Bio+18] Fabrizio Biondi et al. "Tutorial: an Overview of Malware Detection and Evasion Techniques". In: ISOLA 2018 - 8th International Symposium On Leveraging Applications of Formal Methods, Verification and Validation.

Oct. 2018, pp. 1-23

- Introduction

A duck and duck game

	Simple malware	Small variations	Anti-sandboxing
No defense	\checkmark	\checkmark	\checkmark
Signature analysis	×	\checkmark	\checkmark
Dynamic analysis	×	×	\checkmark
Concolic analysis	×	×	×

[[]Bio+18] Fabrizio Biondi et al. "Tutorial: an Overview of Malware Detection and Evasion Techniques". In: ISOLA 2018 - 8th International Symposium On Leveraging Applications of Formal Methods, Verification and Validation.

Oct. 2018, pp. 1-23

Quaaaaack [Bio+18]

	Simple malware	Small variations	Anti-sandboxing	Symbolic explosion
No defense	\checkmark	\checkmark	\checkmark	\checkmark
Signature analysis	×	\checkmark	\checkmark	\checkmark
Dynamic analysis	×	×	√	\checkmark
Concolic analysis	×	×	×	\checkmark

[[]Bio+18] Fabrizio Biondi et al. "Tutorial: an Overview of Malware Detection and Evasion Techniques". In: ISOLA 2018 - 8th International Symposium On Leveraging Applications of Formal Methods, Verification and Validation.

Quaaaaack

[Bio+18]

	Simple malware	Small variations	Anti-sandboxing	Symbolic explosion
No defense	\checkmark	\checkmark	\checkmark	\checkmark
Signature analysis	×	\checkmark	\checkmark	\checkmark
Dynamic analysis	×	×	√	\checkmark
Concolic analysis	×	×	×	\checkmark

Most of the widespread anti-malwares only uses signature analysis

[[]Bio+18] Fabrizio Biondi et al. "Tutorial: an Overview of Malware Detection and Evasion Techniques". In: ISoLA 2018 - 8th International Symposium On Leveraging Applications of Formal Methods, Verification and Validation.

Quaaaaack

[Bio+18]

	Simple malware	Small variations	Anti-sandboxing	Symbolic explosion
No defense	\checkmark	\checkmark	\checkmark	\checkmark
Signature analysis	×	√	\checkmark	\checkmark
Dynamic analysis	×	×	√	\checkmark
Concolic analysis	×	×	×	\checkmark

Most of the widespread anti-malwares only uses signature analysis

But, you can imagine more advanced statistical analysis

e.g. checking the imported libraries

[[]Bio+18] Fabrizio Biondi et al. "Tutorial: an Overview of Malware Detection and Evasion Techniques". In: ISOLA 2018 - 8th International Symposium On Leveraging Applications of Formal Methods, Verification and Validation.

An overview of malware detection techniques

Signature-based analysis

Classify binaries by looking at particular patterns in their code

"Have I already seen this binary?"





Behavioral-based analysis

Detect malware based on their behavior

"What does it want to do?"

Preliminary steps

Can we decide if a file is encrypted? Can we track ransomware system calls?

Detecting a ransomware

Presentation

Case 1: Studying the entropy of the files

Cases 2-3: Using a watcher

What is a watcher? Case 2: With the history of the file system

Case 3: Detection on-the-fly, as soon as possible

Preliminary steps

Can we decide if a file is encrypted? Can we track ransomware system calls?

Detecting a ransomware

Preliminary steps

Can we decide if a file is encrypted?

Can we track ransomware system calls?

Detecting a ransomware

What is a watcher?

Case 2: With the history of the file system

Case 3: Detection on-the-fly, as soon as possible

Entropy related functions

Shannon Entropy

$$H(X) = -\sum_{i=1}^{n} P(x_i) \log_2 P(x_i)$$

Where H is the entropy (in bits) n is the number of bytes $P(x_i)$ probability of byte i

Chi-quare

$$\chi^2 = \sum_{i=0}^{255} \frac{(O_i - E_i)^2}{E_i}$$

Where O_i is the observed value E_i is the expected value

Monte Carlo

$$E(X) \approx \frac{1}{N} \sum_{n=1}^{N} x_n$$

Where E is the result of the approximation x_n is a randomly choosen value

Arithmetic mean

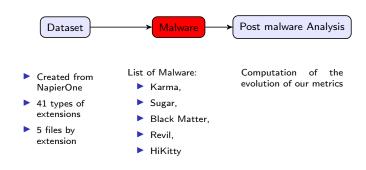
$$M=\frac{S}{T}$$

Where M is the arithmetic mean S is the sum of the osbervations T is the number of values

Serial Byte Correlation Coefficient

$$C = \frac{n(U_0U_1 + U_1U_2 + \dots + U_{n-2}U_{n-1} + U_{n-1}U_0) - (U_0 + U_1 + \dots + U_{n-1})^2}{n(U_0^2 + U_1^2 + \dots + U_{n-1}^2) - (U_0 + U_1 + \dots + U_{n-1})^2}$$

How the entropy-related analysis is conducted?



Which files are modified?

Not Modified by Karma

Exe, DLL

Not Modified by REvil

Exe, DLL, ICS

Not Modified by Black Matter

Exe, DLL, ICS

Results by type of measure

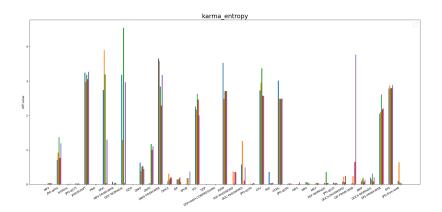


Figure: Entropy Measure for Karma

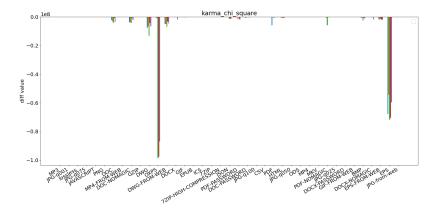


Figure: Chi Square Measure for Karma

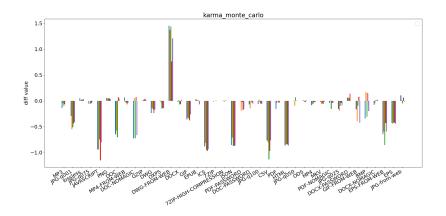


Figure: Monte Carlo Measure for Karma

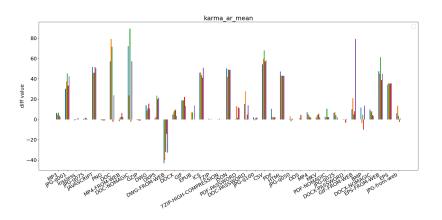


Figure: Arithmetic Mean Measure for Karma

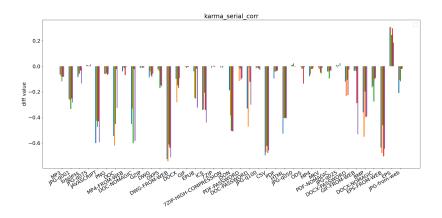
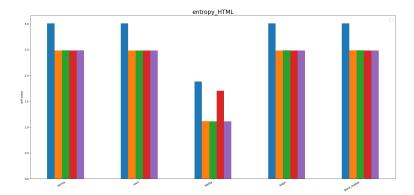
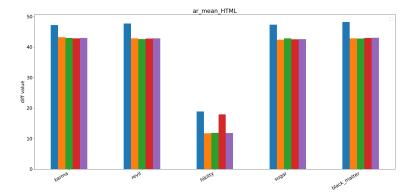


Figure: Serial Correlation Measure for Karma

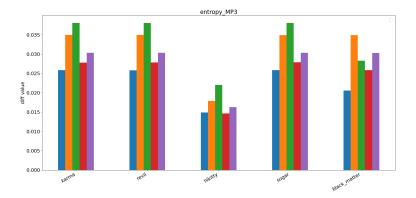
Result for low entropy file



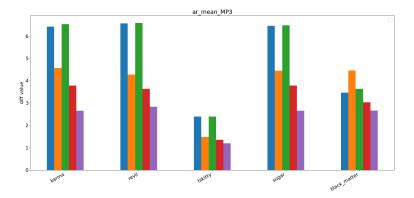
Result for low entropy file



Result for high entropy file



Result for high entropy file



Preliminary steps

Can we decide if a file is encrypted?

Can we track ransomware system calls?

Detecting a ransomware

What is a watcher?

Case 2: With the history of the file system

Case 3: Detection on-the-fly, as soon as possibl

System Call

How to act on a system ?

Everything is OS, OS is everything:

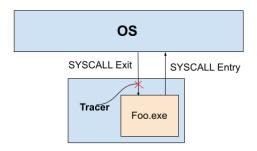
- Act on file, process, device, network...
- Open, read, write, delete...

How to manage with OS ?

Just ask and pray Asking with signal called **System Call**

If we can see the System Call send by a ransomware, we know its behaviour!

A useful tool: The Tracer



Tracer adapted to our project : Pin-tool

- ► NtOpenFile (1)
- ► NtCreateFile (2)
- ► NtWriteFile (2)
- ► NtDeleteFile (3)
- ► NtOpenProcess (3)
- NtTerminateProcess (3)

A little illustration

```
■ P Taper (c) pour rechercher
                                   O 🛱 🧱 🍱
                                                                                   25°C Ensoleilé ^ 8 ⋅ 8 ⋅ 6 ⋅ 6 ⋅ 1422
```

NtOpenProcess syscall exit detected Name for process opened is wZNt CreateFile systcall exist detected

Disclaimer

Be careful with the results!

Non neutral impact on the ransomware's execution!

- ► Impact on the performance
- Impact on the behaviour of the ransomware

Crafty ransomware: tricks for hiding from the tracer

→ Not seeing a system call doesn't mean it doesn't exist!

Dataset

Study of 15 ransomwares : tracer + empirical observation on the state of the environment

SYSCALL observed by the tracer

	Karma	Hentai Oniichan	Sugar
	(Normal behaviour)	(Tracer killed !)	(Altered behaviour)
OpenFile	Х	X	X
CreateFile	X		X
WriteFile	×		X
DeleteFile			
OpenProcess		X	
TerminateProcess	X		X

No SYSCALL observed, but interessant observations

Observations	Ransomware
Normal run	Wannacry
	gandcrab
	Zeoticus
	Blackmatter
	Hi_Kitty 2
	Mallox
Run but no effect	CNH
	Hello
	LockBit
	Chaos
Altered behaviour	Ranzy
	Revil

Empirical observations without tracer

Observations	Ransomware
Add a new extension	Majority
No encryption for app	Blackmatter
	Karma
	Mallox
	REvil
Kind of replacing of file by evil README	gandcrab
	REvil
Open terminal for killing process	Hi_Kitty 2 (with deletion of file)
	Mallox
If no extension, no encryption	Chaos
New local disk, but no user access	Zeoticus
	Lockbit

Outline

Preliminary steps

Detecting a ransomware

Presentation

Case 1: Studying the entropy of the files

Cases 2-3: Using a watcher

Outline

Preliminary steps

Detecting a ransomware

Presentation

Case 1: Studying the entropy of the files

Cases 2-3. Using a watcher

What is a watcher?

Case 3: Detection on-the-fly, as soon as possible

Contexts

Simulated

Simulated The analysis is performed in a virtual machine

 \rightarrow We can break anything

Not simulated The analysis is not performed in a virtual machine

 \rightarrow We can not break anything

ightarrow If there $\overline{\text{is a}}$ ransomware, it has to be detected/killed as soon as possible

Contexts

Controlled

Controlled All the updates of the file system comes from the observed programm \rightarrow If a change is done, it is done by the observed programm

Not controlled Other programms or the user can use the machine during the analysis

Outline

Preliminary steps

Detecting a ransomware

Presentation

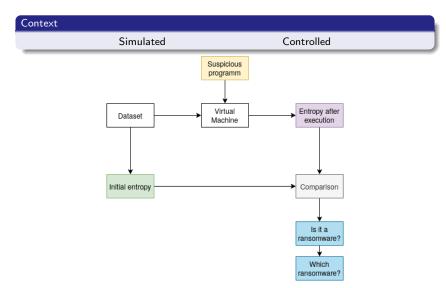
Case 1: Studying the entropy of the files

Cases 2-3: Using a watcher

Case 2: With the history of the file system

Case 3: Detection on-the-fly, as soon as possible

Case 1: Studying the entropy of the files



Outline

Preliminary steps

Detecting a ransomware

Presentation

Case 1: Studying the entropy of the files

Cases 2-3: Using a watcher

What is a watcher?

Case 3: Detection on-the-fly, as soon as possible

A watcher: Mal-Aware

Monitoring

We can monitor each update in the file system

- Creation and deletion of files
- Modifications in a file
- Moves of files

We generate

- ▶ all the updates (in chronological order) of the filesystem
- ▶ the history of each file

A watcher: Mal-Aware

Analysis

We can raise alerts

- when the timestamps are manipulated
- when a lot of files are modified too quick
- when a lot of files are encrypted

Case 2: With the history of the file system

Context Simulated Controlled

- ► Monitoring the file system
- Running a suspicious programm
- ► Analysing the history of the file system

Case 2: With the history of the file system

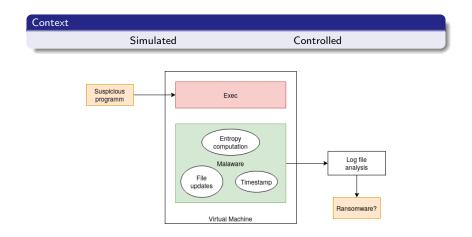
Context

Simulated

Controlled

- ► Monitoring the file system
- Running a suspicious programm
- ► Analysing the history of the file system
- ► Are some files encrypted during the execution?
- ► Are suspicious actions performed? (eg. manipulation of timestamps)

Case 2: With the history of the file system



Idea for case 3: Detection on-the-fly, as soon as possible

Context

Simulated - Controlled

or

Not simulated - not controlled

- Monitoring the file system
- Running a suspicious programm
- Analysing on-the-fly the history of the file system

Idea for case 3: Detection on-the-fly, as soon as possible

Context

Simulated - Controlled

or

Not simulated - not controlled

- Monitoring the file system
- Running a suspicious programm
- Analysing on-the-fly the history of the file system
- ▶ Are some files encrypted during the execution?
- Are suspicious actions performed? (eg. manipulation of timestamps)

Idea for case 3: Detection on-the-fly, as soon as possible

Context

Simulated - Controlled

or

Not simulated - not controlled

Idea

- ► Monitoring the file system
- Running a suspicious programm
- Analysing on-the-fly the history of the file system
- ► Are some files encrypted during the execution?
- Are suspicious actions performed? (eg. manipulation of timestamps)

We want to detect, as soon as possible, if the programm is a ransomware

Outline

Preliminary steps

Detecting a ransomware

Results

Entropy computation

- Study of different functions to compute files' entropy
- ▶ How malware execution affect files' entropy (or not) depending on file type

Empirical and tracer observations

- Monitoring of malwares' system calls with the tracer
- Empirical observations of malwares' execution
- ▶ Some pertinent events to monitor in order to detect a malware

Watcher

- Monitoring of creation, deletion, modifications and moves of files
- Focus on some directories
- ► Track files' history

— Conclusion & Future work

Future works

Entropy computation

- Determining the best function to compute file entropy depending on file type
- Study a combination of entropy measurements

Tracer

- Enhance information received from events
- Intercept terminate process when tracer terminal is involved
- Print tracer information in a log file

Watcher

- ▶ Determine a pertinent set of directories to monitor
- Additional functions in the watcher